# **Gorge Road West @ Austin Avenue**

Tuesday, March 13, 2018



The data presented here is for information purposes only and should not be considered authoritative for construction, geotechnical, engineering, navigational, legal, or other site-specific uses. The information shared is owned by the Transportation Division of the Engineering Department at the District of Saanich. Accuracy is not guaranteed.

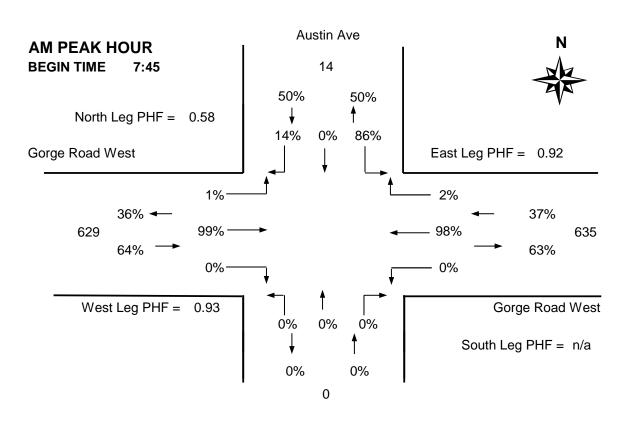
Major Route: Gorge Road West Minor Route: Austin Avenue

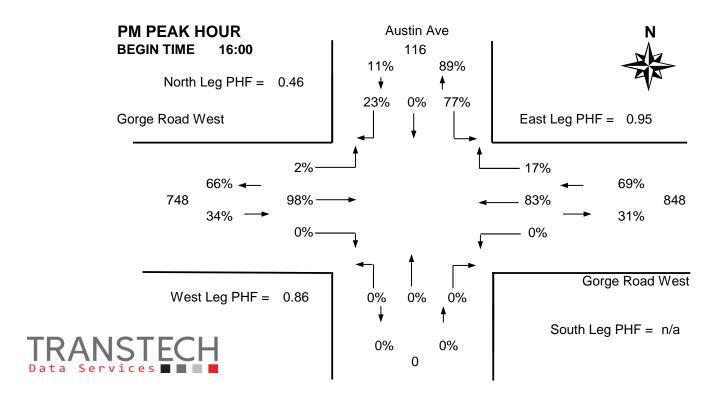
Date: Tuesday, March 13, 2018

Filename: Gorge Road West@Austin-Mar13-2018.xls

Station #: TIN001095

Intersection Type:3-leg north approachEast/West Route:Gorge Road WestWeather:Cloudy and dry





**Major Route:** Gorge Road West Station #: TIN001095

**Minor Route:** Austin Avenue Date:

Tuesday, March 13, 2018

Filename: Gorge Road West@Austin-Mar13-2018.xls **Intersection Type:** 3-leg north approach East/West Route: Gorge Road West

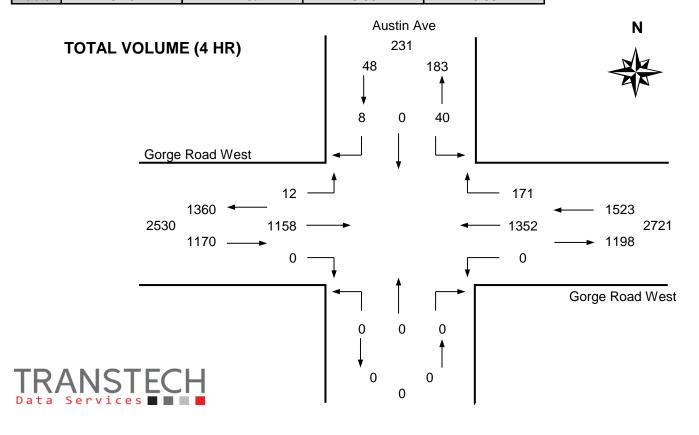
Weather:

Cloudy and dry

#### **Comments:**

#### **Vehicle Data**

Time	Αι	ustin Av	/e				Gorge	Road	West	Gorge Road West								
Period	Fr	om Noi	th	Fre	om Sou	ıth	Fr	om We	est	Fr	rom Ea	st	15 Min	Hourly Pedestria		strians	3	
Starting	Left	Thru	Right	Left	Thru	Right	Left	Thru	Right	Left	Thru	Right	Total	Total	N	S	W	Е
7:30	5		1				0	78			38	0	122	-	0		0	1
7:45	3		0				0	94			56	1	154 *	-	1		1	0
8:00	1		0				1	107			58	1	168 +	-	0		1	1
8:15	2		1				1	105			52	1	162 *	606	0		3	0
8:30	0		0				1	91			62	1	155 *	639	0		1	1
8:45	5		0				1	64			55	0	125	610	1		0	1
9:00	2		0				0	67			50	0	119	561	0		0	0
9:15	4		0				0	68			61	1	134	533	0		1	0
Total	22	0	2	0	0	0	4	674	0	0	432	5	1139	-	2	0	7	4
Pk Hr	6	0	1	0	0	0	3	397	0	0	228	4	639 *	-	1	0	6	2
Pk Hr	0.50	n/a	0.25	n/a	n/a	n/a	0.75	0.93	n/a	n/a	0.92	1.00	0.95	* = Pea	ak hou	ır		
Factor	<b>0.58</b>				n/a		0.93		0.92		+ = Peak 15 minutes							
15:30	1		0				0	57			147	9	214	-	0		0	1
15:45	0		0				1	63			117	6	187	-	0		0	2
16:00	2		0				0	58			145	10	215 *	-	0		0	0
16:15	2		0				2	72			123	22	221 +	837	1		0	0
16:30	2		0				0	54			117	29	202 *	825	1		0	0
16:45	4		3				3	65			106	37	218 *	856	0		2	0
17:00	4		3				1	56			97	33	194	835	0		0	0
17:15	3		0				1	59			68	20	151	765	2		0	1
Total	18	0	6	0	0	0	8	484	0	0	920	166	1602	-	4	0	2	4
Pk Hr	10	0	3	0	0	0	5	249	0	0	491	98	856 *	-	2	0	2	0
Pk Hr	0.63	n/a	0.25	n/a	n/a	n/a	0.42	0.86	n/a	n/a	0.85	0.66	0.97					
Factor	or <b>0.46</b>				n/a			0.86		0.95				-				



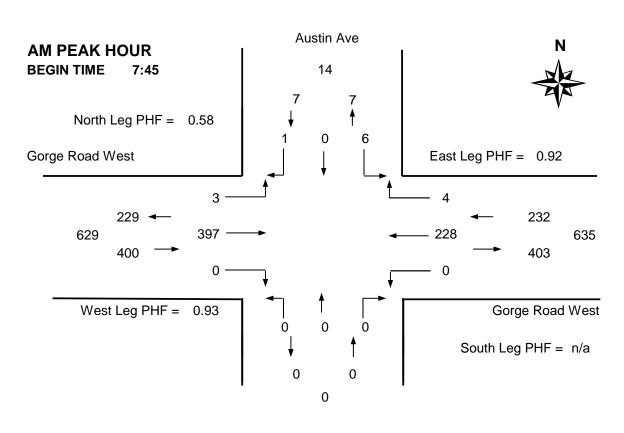
Major Route: Gorge Road West Minor Route: Austin Avenue

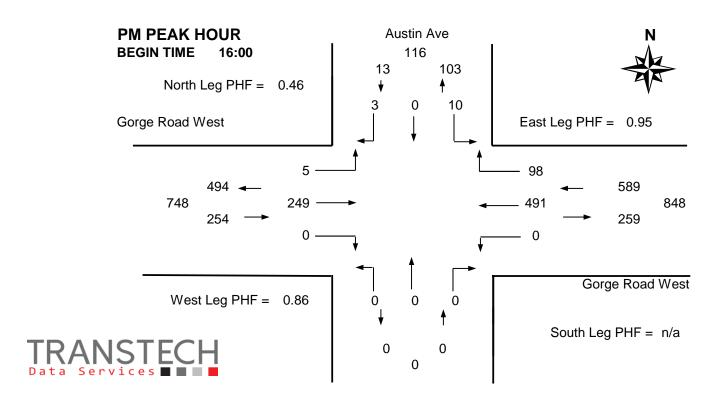
Date: Tuesday, March 13, 2018

Filename: Gorge Road West@Austin-Mar13-2018.xls

Station #: TIN001095

Intersection Type:3-leg north approachEast/West Route:Gorge Road WestWeather:Cloudy and dry





**Major Route:** Gorge Road West Station #:

**Minor Route:** Austin Avenue

Date: Tuesday, March 13, 2018

Filename: Gorge Road West@Austin-Mar13-2018.xls TIN001095

3-leg north approach Intersection Type: Gorge Road West East/West Route: Weather: Cloudy and dry

#### **Comments:**

**Bicycle Data** 

Time	Αι	ustin A	ve				Gorge Road West			Gorge	Road	West		
Period	Fr	om No	rth	From South			From West			From East			15 Min	Hourly
Starting	Left	Thru	Right	Left	Thru	Right	Left	Thru	Right	Left	Thru	Right	Total	Total
7:30	0		0				0	3			1	0	4	-
7:45	0		0				0	0			1	0	1	-
8:00	0		0				0	1			0	0	1	-
8:15	0		0				0	2			1	0	3 *	9
8:30	0		0				0	2			1	0	3 *	8
8:45	0		0				0	5			0	0	5 +	12
9:00	0		0				0	2			1	0	3 *	14
9:15	0		0				0	0			1	0	1	12
Total	0	0	0	0	0	0	0	15	0	0	6	0	21	-
Pk Hr	0	0	0	0	0	0	0	11	0	0	3	0	14 *	-
15x4	0	0	0	0	0	0	0	20	0	0	4	0	20 +	-

15:30	0		0				0	0			2	0	2 *	-
15:45	0		0				0	2			1	0	3 +	-
16:00	0		0				0	0			2	0	2 *	-
16:15	0		0				0	0			1	0	1 *	8
16:30	0		0				0	1			1	0	2	8
16:45	0		0				0	0			0	0	0	5
17:00	0		0				0	1			0	0	1	4
17:15	0		0				0	1			4	0	5	8
Total	0	0	0	0	0	0	0	5	0	0	11	0	16	-
Pk Hr	0	0	0	0	0	0	0	2	0	0	6	0	8 *	-
15x4	0	0	0	0	0	0	0	8	0	0	8	0	12 +	-

4 Hr 0 0 0 0 0 0 0 0 20	0 0 17 0 37 74
-------------------------	----------------

